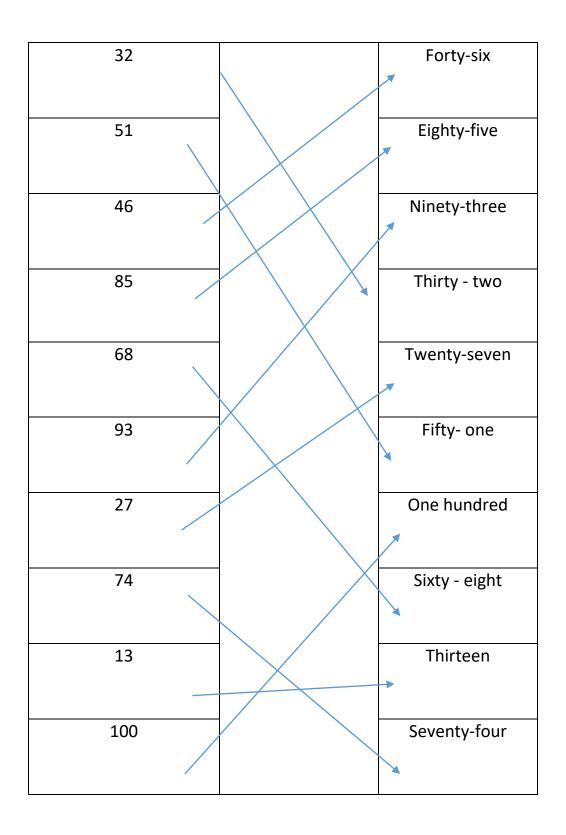
## Week 6

3<sup>rd</sup> level

Correction

**ACTIVITY 1:** Review numbers. Match these numbers with the written form.



#### **ACTIVITY 2: STORY**

#### Respuestas:


- 1 Number the animals in the order they appear in the story. Key: 1 hen, 2 goat, 3 pig, 4 cow.
- 2 Put the sentences with pictures in the correct order to retell the story. Key:
  - 1 Wise old man, can you help me please?My house is a squash and a squeeze. (example)
  - 2 Take in your hen, said the wise old man.
  - 3 Take in your goat, said the wise old man.
  - 4 Take in your pig, said the wise old man.
  - 5 Take in your cow, said the wise old man.
  - 6 Wise old man, can you help me please? My house is a squash and a squeeze.
  - 7 Take them all out, said the wise old man.
  - 8 There's plenty of room in my house.
- 3 Spot the difference between the two pictures. Complete the sentences. Key: a red/blue, b on/off, c grey/blue, d tongue/tongue.
- 4 Complete the sentences to describe your house. *Pupils' own answers.*

#### **ACTIVITY 3: AFTER WATCHING THE STORY, COMPLETE THESE EXERCISES.**

(Despois de ver o video complete as actividades.



# A Squash and a Squeeze



by Julia Donaldson

0	Number	the	animals in	the ord	er they	appear	in	the story	
---	--------	-----	------------	---------	---------	--------	----	-----------	--

pig

goat


cow

hen

### 2 Put the sentences with pictures in the correct order to retell the story.




Wise old man, help me please? My house is a squash and a squeeze.




Take in your goat, said the wise old man.



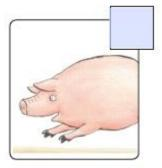
Wise old man, help me please? My house is a squash and a squeeze.



Take in your cow, said the wise old man.



Take in your hen, said the wise old man.



Take in your pig, said the wise old man.



There's plenty of room in my house.



Thank you, old man, for the work you have done.



Take them all out, said the wise old man.